# **Move-in Checklist**

Print this page to use when you're packing!




Toiletries and Hygiene		La	Laundry and Cleaning		Cooking and Food	
	COMBS & BRUSHES		BROOM/VACUUM		DISHES AND UTENSILS	
	BLOW-DRYER		DISINFECTANT SPRAY		HEALTHY SNACKS (NON-	
	DEODORANT		DRYER SHEETS	Ĺ	PERISHABLE)	
	HAND SANITIZER		GLASS CLEANER		MICROWAVABLE MEALS	
	MAKEUP		LAUNDRY BAG/HAMPER	Ĺ	MUGS	
	MOISTURIZER		PAPER TOWELS		REUSABLE CUPS	
	PERSONAL		QUARTERS FOR LAUNDRY		REUSABLE MICROWAVE CONTAINERS	
	THERMOMETER		SURFACE CLEANER	Ī	REUSABLE WATER BOTTLE	
	SHAMPOO/CONDITIONER			_		
	SHAVING CREAM/RAZORS					
	STRAIGHTENERS	M	Money and Documents		Electronics/Appliances	
	CURLERS		ATM CARD		CELL PHONE & CHARGER	
	TOOTHBRUSH & PASTE		BIRTH CERTIFICATE		EAR PLUGS/EAR BUDS	
In the Olesoneam			CHECKBOOK		CLOTHING IRON	
III	he Classroom  BINDERS  COMPOSTITION BOOKS  PENS, PENCILS, MARKERS  INDEX CARDS		CREDIT CARDS  DRIVER'S LICENSE		COFFEE MAKER/TEA POT (WITH COVERED COILS)	
				L		
			EMERGENCY CONTACT	L	FLASH DRIVES	
		Ļ	NUMBERS	_	LAMPS (NO HALOGEN BULBS OR HIGH INTENSITY LAMPS)	
			SOCIAL SECURITY CARD/WORK DOCUMENTS			
	STAPLER	L	FOR ON-CAMPUS WORK	Ĺ	LAPTOP & CABLES	
	SCISSORS				UL LISTED SURGE PROTECROTS (NO MORE THAN 2 PER	
	POST-IT NOTES				STUDENT)	
Linono		L	And More!		TELEVISION	
LIN	inens		YOUR NUMBERS: STUDENT ID, VT USERNAME AND			
	BATH TOWELS		PASSWORD, SOCIAL SECURITY NUMBER, AND ANY PIN NUMBERS FOR BANKING  A LOCKBOX OR SMALL SAFE FOR			
	WASHCLOTHS	L F				
	BEDDING AND BLANKETS		KEEPING PERSONAL ITEMS & INFO SECURE			
	PILLOWCASES		MEDICATIONS/EMERGENC	MEDICATIONS/EMERGENCY KIT		
	PILLOWS	Ī	COMMAND STRIPS/UTILITY HOOKS			
	SHEETS FOR WARM AND COLD WEATHER	Ī	DECORATIONS (THAT MEET VT SAFETY POLICY)			

## What to Leave at Home









Any open-coiled appliance



Ovens

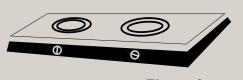




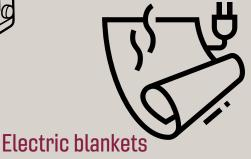








**Electric stoves** 



## CHECKLIST FOR A **SUSTAINABLE MOVE IN**

At Virginia Tech, we are committed to packing smart and sustainably for each academic year. Check out the tips below to see how you can be a more sustainable Hokie!

#### > DITCH THE CARDBOARD & REUSE

Consider packing your items in reusable boxes, laundry baskets, or reusable bags that you could use again during move-out. This can save you money and space in your room.

#### > WAIT ON BIG PURCHASES

Wait until you get to your room to make big purchases. You will be able to see how much space that you have in your room. Make sure to check out Y-Toss when you arrive to campus and purchase discounted, gently used items!

#### > USE RECYCLABLE**PACKAGING**

Stocking up on items for your room that are disposable? Purchase items that are packaged in recyclable packaging (#1 or #2 plastic or cardboard packaging)

### > UTILIZE A**DRYING RACK**FOR YOUR CLOTHES

Want to save some cash and help the environment? Invest in a drying rack for your cloth- ing. Laundry costs \$1.75 per cycle. On average, this could save you \$600 to \$170 aper aca-

## > INSTALL**CFL** OR **LED BULBS** IN LAMPS

Bringing a lamp to brighten up your room? Consider using a CFL or LED bulb for your lamp. These light bulbs use up to 70% less electricity and that means less money spent on lightbulbs! Sounds like a bright idea!

